

CHART REVIEWS & DATA SETS

SKYLER ROTHGANGER

HUMAN SUBJECTS PROTECTION PROGRAM (HSPP)

Learning Objectives

Resources Available

Exempt vs. Expedited Chart Reviews

Data Sets

Tips & Reminders



HSPP Website

- HSPP Website
 - Guidance Documents
 - HRP-001 SOP: Definitions
 - Activities That Require IRB Review
 - HRP-310 Worksheet: Human Research
 - Privacy and Confidentiality in Research
 - Education and Training
 - Study Protocol Templates





<u>Guidance</u> Documents

- All guidance documents can be found on the HSPP website
- Click on the drop-down button to expand the menu to review the guidance documents
- Clicking on the guidance document(s) will open a pdf in another tab

Investigator Guidance Documents

Below are guidance documents for CHLA investigators who are conducting human research.

Submitting for IRB Review

- · Activities that Require IRB Review
- Differences Between Research and Quality Improvement Activities
- Conducting Risk Assessments
- Privacy and Confidentiality in Research
- Acceptable Blood Draw Volumes for Children in Research

Recruitment, Consent and Assent

- Identification and Recruitment of Research Participants
- Research Involving Children
- Obtaining and Documenting Consent and Assent
- Remote Consent for Research: Obtaining Consent and Documenting Consent (Electronic Consent)
- Consenting Participants with Limited English Proficiency
- CHLA Requirements for Certified Translations and Use of Interpreters
- Consent from Adults that Require a Legally Authorized Representative
- Waivers of Consent and Documentation of Consent
- Payment for Participation Guidance

Reporting Events and New Information to the IRB

New Information that Requires Prompt Reporting

Drugs and Devices

- Clinical Investigations Involving Drugs and Biologics
- Clinical Investigations Involving Devices
- Expanded Access and Emergency Use of a Test Article (Drugs, Biologics and Devices)

Amendments to CHLA IRB Approved Research

· Amendments to CHLA IRB Approved Research

Continuing Review Requirements and Submission of Closure Reports

• Continuing Review Requirements and Submission of Closure Reports



Education and Training Sessions

- https://www.chla.org/rese arch/hspp-education-andtraining-sessions
- This is where you can find the slides for previous education and training sessions. The presentations can be helpful to refer to if your question has not been answered in another guidance document.





Study Protocol Templates

- Every new iStar submission will require a protocol.
- Please ensure that you utilize the protocol template that is appropriate for your research.
- The protocol templates include the required information needed to make regulatory determinations for IRB approval.

IRB Templates and Forms

All research studies submitted for IRB review should include a protocol. There are protocol templates below for describing research studies that do not have a sponsor written protocol. These templates include the required information needed to make regulatory determinations for IRB approval.

There are consent form templates and standards below for writing new consent and assent forms, or to customize consent document(s) so they include CHLA required consent language. While there is no requirement to use a CHLA consent template, there is a requirement to include specific language in all consents that will be used to enroll CHLA participants.

IRB Protocol Templates

- Protocol Template for Chart Review Research Studies
- Protocol Template for Clinical Research
- Protocol Template for Clinical Trial

IRB Consent Form Templates and Consent Form Standards

- CHLA Consent Form Standards and Sample Language
- CHLA Template Informed Consent/Parental Permission/Assent Form
- · CHLA Template Simplified Assent Form for Children and Adults Unable to Consent
- CHLA Template Research Information Sheet (minimal risk no signature blocks)
- CHLA Template Addendum Consent for New Information
- CHLA Template Addendum Consent for Subjects Turning 18
- CHLA Template Informed Consent Parental Permission Assent Form for Single Patient Treatment IND or IDE (expanded access)
- CHLA Template Simplified Assent Form for Single Patient Treatment IND or IDE (expanded access)



Exempt vs. Expedited Chart Reviews



Determining Review Type

There are two *primary* paths for chart reviews:

1. Exempt (4)

- Shortest application of the two review types
- · Consent not required
- HIPAA authorization will be required unless a waiver can be justified (if applicable)

2. Expedited (5)

- Longer application of the two review types
- Consent or justification for a waiver of consent will be required
- HIPAA authorization will be required unless a waiver can be justified (if applicable)



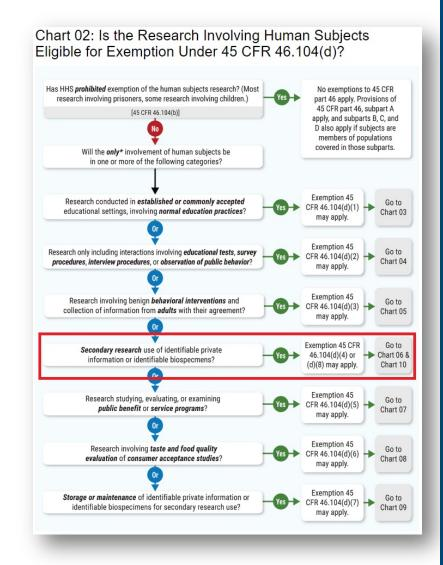
Exempt Studies (4)

What is allowed under 45 CFR 46.104(d)(4):

- Secondary research use of data collected by a separate primary activity
- Data that exists now or will exist in future (i.e., retrospective <u>and</u> prospective)

What is not allowed:

- Primary collection of data for research purposes
- Research involving interactions or interventions with subjects





Exempt Studies (4):

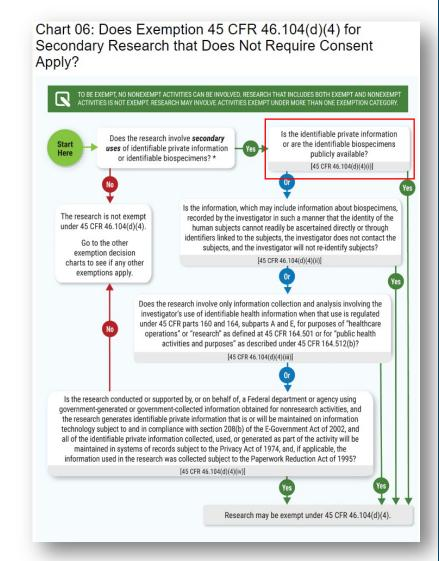
What do we mean by *primary* collection of data for research purposes?

- Primary data refers to the firsthand data gathered by the researcher
 - For example: surveys, observations, experiments, questionnaire, personal interview
- Secondary data refers to data collected by someone else for purposes other than the current research
 - For example: medical records, student records
- Remember, research involving primary collection of data for research purposes and research involving interactions or interventions with subjects are ineligible for exemption under 45 CFR 46.104(d)(4)



Exempt (4)(i)

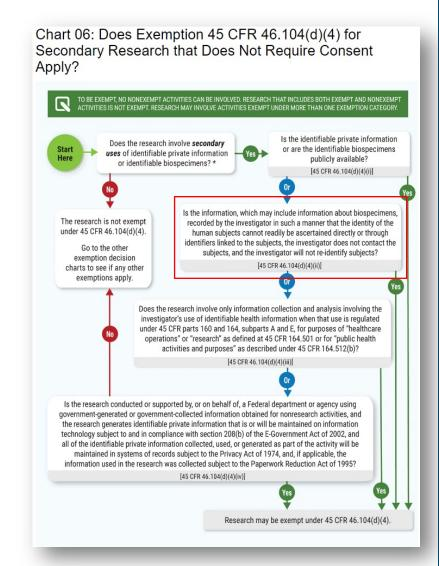
- (i) The identifiable private information or identifiable biospecimens are publicly available
 - Publicly available is defined as data and/or specimens that are accessible to anyone in the general public, without the need for special qualification, permissions, or privileges
 - For example: Information searchable online or available at a library
- This is *very* uncommon.





Exempt (4)(ii)

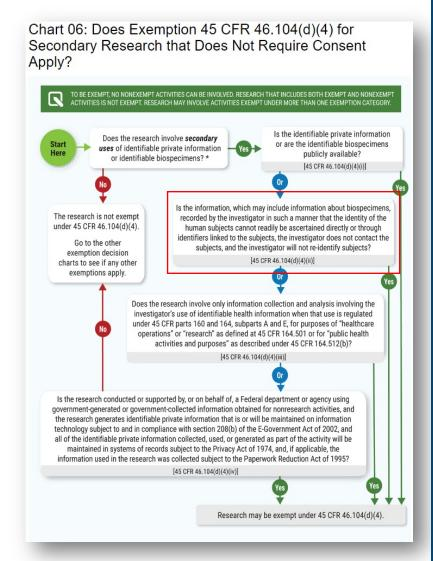
- (ii) Information, which may include information about biospecimens, is recorded by the investigator in such a manner that the identity of the human subjects cannot readily be ascertained directly or through identifiers linked to the subjects, the investigator does not contact the subjects, and the investigator will not re-identify subjects;
- Note: Cannot readily be ascertained is key.





Exempt (4)(ii)

- The focus of this category is how information obtained by the investigator is recorded
- Elements of a HIPAA limited data set are not considered readily identifiable and can be recorded by the investigator
- The next slide will go into identifiers that will not be allowed under this review type





Exempt (4)(ii) – Prohibited Identifiers

See below for an example of prohibited identifiers for exempt (4)(ii):

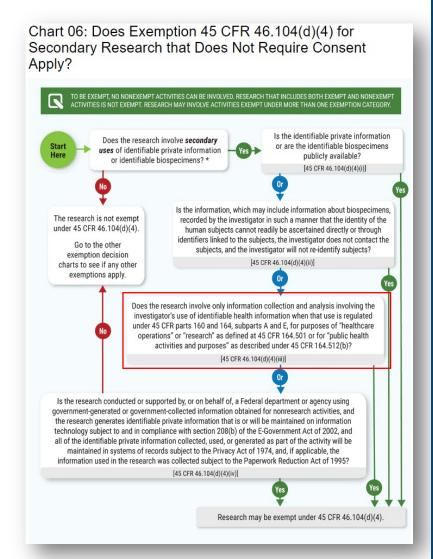
- Names
- Street address
- Telephone number
- Fax number
- Electronic mail address
- Social Security Number
- Medical Record Number
- Health plan identification number
- Account number
- Certificate/license number

- Vehicle identifiers and serial numbers, including license plate number
- Device identifiers and serial number
- Web addresses (URLs) / Internet IP addresses
- Biometric identifiers, including finger and voice print
- Full face photographic images and any comparable images
- Any other unique identifying number, characteristic, or code



Exempt (4)(iii)

• (iii) The research involves only information collection and analysis involving the investigator's use of identifiable health information when that use is regulated under 45 CFR parts 160 and 164, subparts A and E, for the purposes of "health care operations" or "research" as those terms are defined at 45 CFR 164.501 or for "public health activities and purposes" as described under 45 CFR 164.512(b)





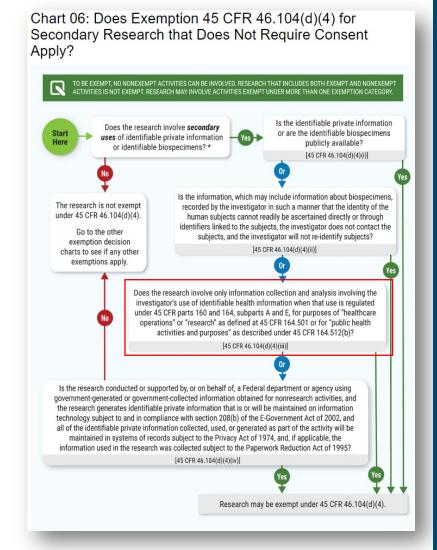
Exempt (4)(iii)

Exempt category 4(iii) includes the secondary use of data if all of the abstracted data is regulated by HIPAA.

Important:

- Cannot be used for secondary analysis of biospecimens.
- Cannot be used for secondary analysis of research datasets

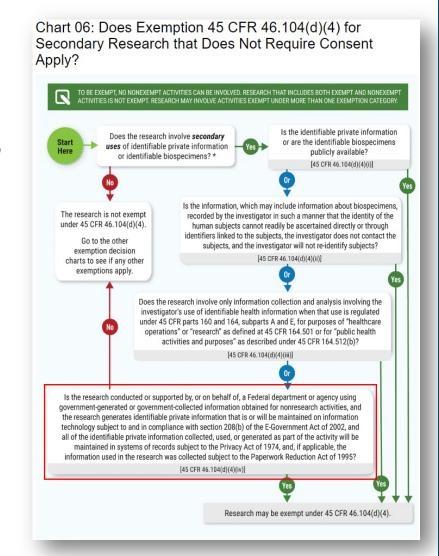
Most chart reviews at CHLA fall under this review type.





Exempt (4)(iv)

- (iv) The research is conducted by, or on behalf of, a Federal department or agency using government-generated or governmentcollected information obtained for nonresearch activities, if the research generates identifiable private information that is or will be maintained on information technology that is subject to and in compliance with section 208(b) of the E-Government Act of 2002, 44 U.S.C. 3501 note, if all of the identifiable private information collected, used, or generated as part of the activity will be maintained in systems of records subject to the Privacy Act of 1974, 5 U.S.C. 552a, and, if applicable, the information used in the research was collected subject to the Paperwork Reduction Act of 1995, 44 U.S.C. 3501 et seq.
- For example: Research on Medicare Claims Data





Expedited (5)

- Research involving materials (data, documents, records, or specimens) that have been collected, or will be collected solely for nonresearch purposes (such as medical treatment or diagnosis)
- Increasingly uncommon since the Common Rule was implemented
- Expedited Category (5) should be used if you are:
 - Doing secondary analysis of biospecimens
 - Doing secondary analysis of research datasets or other data sources that are not protected by HIPAA
 - If data from your research will be submitted to or held for inspection by the FDA
 - **Note:** With the exception of category 6, FDA-regulated research does not qualify for exempt status



Consent and Research HIPAA Authorization

	Exempt (4)	Expedited (5)
Consent	Not Required	Required or Waiver of Consent

Consent: While exempt research does not require consent, expedited research requires that either consent be obtained or a justification describing why the criteria for a waiver of consent are met.

A waiver of consent can only be granted if the research would not be <u>practicable</u> without it. Some examples are:

- Many of the subjects are lost to follow up, no longer seen at the hospital/facility, or deceased
- The study will be examining records from a large number of subjects, and it
 would not be feasible to contact all of them



Consent and Research HIPAA Authorization

	Exempt (4)	Expedited (5)
Research HIPAA Authorization	Maybe	Maybe

HIPAA: Do you intend to access, review, collect, use, or disclose Protected Health Information (PHI/ePHI) in your research? If yes, then HIPAA will need to be addressed in the application.

Much like with consent, a waiver of research HIPAA authorization can only be granted if the research would not be <u>practicable</u> without it. For example:

- It is not possible to locate many of the potential participants because they have left the area or are otherwise lost to follow up
- It is not feasible to individually contact the large numbers of participants



Exempt vs. Expedited Chart Reviews

- Still Unsure About Review Type? If you are uncertain about the appropriate review type for your study, don't worry. It's a common concern.
- **Recommendation:** In such cases, we typically recommend initially submitting your chart review as an Expedited Review.
- Why Expedited? The choice of expedited review allows for a more efficient initial assessment, and here is the key point it is easier to transition from an expedited application to exempt than the other way around.
- **Expedited to Exempt:** If your new study is found to meet the criteria for exemption, the application can be adjusted accordingly.



Data Sets



Data Sets

All studies, regardless of review type, must thoroughly explain how the data will be labeled. Data can be labeled in the following ways:

- Directly Identifiable
- Coded
- De-identified / Anonymized
- Anonymous

Definitions

- Identifiable: Data and/or specimens are directly labeled with a subject's identifying information (e.g., name, social security number, medical record number, etc.) so that they can be readily connected to a specific subject. Example: A blood specimen is labeled as Rose Smith, MRN #007. This method of labeling does the least to protect subjects from a breach of confidentiality. As such it is rarely approved by the IRB, and only if the research aims cannot be achieved by other means AND the investigator has put protections in place to secure the data
- Coded: Data and/or specimens are labeled with a unique number or code (e.g., Study ID). A separate link (key) is kept which connects this ID number to a patient identifier (e.g., name, medical record numbers, etc.). Data/specimens are usually coded if an investigator anticipates that they may need to gather additional data or verify subject data at more than one point over the life of the study. As long as a link exists, data are considered indirectly identifiable and not anonymous, anonymized or de-identified. Example: The data collection form or specimen is labeled as Study ID #001, and a separate link is kept which correlates this number to the subject's identify (e.g., Study ID #001 Rose Smith).
- Anonymized or De-identified: A record and/or specimen from which identifying information (e.g., Study ID, name, medical record number) is removed. For a data set or specimen to be
 - considered de-identified, a key code must not exist and/or the data/specimen must be stripped of any indirect identifiers (study ID) or direct identifiers. The remaining data cannot include any information that could have the potential for deductive disclosure.
- Anonymous: Identifiers were not collected at any point in the research and cannot be retrieved by the investigator. Example: There are no identifiers (direct or indirectly linked via a code) on the data collection form or associated with the biological specimens.



- <u>Directly Identifiable</u>: Data are directly labeled with a subject's identifying information (name, social security number, medical record number, etc.) so that they can be readily connected to a specific subject. This method of labeling does the least to protect subjects from a breach of confidentiality. As such it is rarely approved by the IRB, and only if the research aims cannot be achieved by other means AND the investigator has put protections in place to secure the data.
 - Example: The data collection form is labeled as Rose Smith, MRN #007.



- <u>Coded</u>: Data are labeled with a unique number or code (Study ID). A separate link (key) is kept which connects this ID number to a patient identifier (name, medical record numbers, etc.). Data are usually coded if an investigator anticipates that they may need to gather additional data or verify subject data at more than one point over the life of the study. As long as a link exists, data are considered indirectly identifiable and not anonymous, anonymized or deidentified.
 - For example: The data collection form is labeled as Study ID #001, and a separate link is kept which correlates this number to the subject's identify (Study ID #001 Rose Smith).



 Anonymized or De-identified: A record from which identifying information (Study ID, name, medical record number) is removed. For a data set to be considered de-identified, a key code must not exist and/or the data must be stripped of any indirect identifiers (study ID) or direct identifiers. The remaining data cannot include any information that could have the potential for deductive disclosure.



- Anonymous: Identifiers were not collected at any point in the research and cannot be retrieved by the investigator.
 - For example: There are no identifiers (direct or indirectly linked via a code) on the data collection form.
- This approach is a gold standard for safeguarding privacy and it is also likely to lead to a smoother and faster review process with the IRB because the risks to participants are significantly reduced.



Data Sets - Coded vs. De-Identified

Coded data and de-identified data are often used interchangeably in applications, but they represent two different ways data can be labeled.

- If a key code exists, subjects can still be identified. Remember, coded data is considered <u>indirectly identifiable</u>
- Sending data to an outside collaborator while retaining the key code and subject ID column means that you are sending coded data, not de-identified data
 - In this scenario, the outside collaborator can reach back out to the CHLA study team and ask for additional information on "Subject ID 001"
- However, stripping the study ID column from the data prior to sending it to the outside collaborator would mean the data <u>being</u> <u>sent</u> has been de-identified
 - In this scenario, the outside collaborator would have no way of seeking additional data on a particular subject



Data Sets - Minimum Necessary Standard

- With all research, you should only collect the minimum necessary information required to answer your research question
- Data Collection Sheets should be provided for all review types
 - Reminder: Never send us subject data

Important!

- For studies where the data was recorded as directly identified or coded, after the research data collection is completed, the research team should "de-identify" the study data at the earliest time possible, consistent with the approved research plan.
 - **Reminder:** De-identifying the study data is done by destroying the key to the code and/or stripping the data set of the study ID or direct identifiers



Data Sets - Prospective vs. Retrospective

Retrospective:

Data existing prior to the IRB received date

Prospective:

Data existing after the IRB received date





Tips & Reminders



Tips & Reminders

When writing the protocol, please ensure the document reflects the following information:

- For studies only wanting to use retrospective data, indicate the data's date range that the study team will utilize (MM/DD/YYYY) – MM/DD/YYYY) in the protocol
- Ensure that the protocol reflects the source of data to be accessed
 - This will likely determine the review type of the study
 - If accessing research data from a repository, provide the CHLA# associated with the repository
- If accessing data from patient medical records, clarify whether or not the request for medical records will be done through the CHLA Health Information Management (HIM) department
- Describe, in detail, how data will be used, limits on access, and how data will be safeguarded



Tips & Reminders:

- Please read your letters. Exempt does not mean exempt from needing to submit amendments
- Furthermore, the iStar application should be closed once the research has been completed

Note: Any changes or modifications to the study will require submission of an amendment application. Changes to the study may require expedited or full board review. The iStar application should be closed once the research has been completed.

This is an auto-generated email. **Print this notice for your records.** Please do not respond directly to this message using the "reply" address. A response sent in this manner cannot be answered. If you have further questions about this letter, please contact the CHLA HSPP Office at (323) 361-2265 or hspp.achla.usc.edu.



Resources:

- https://www.chla.org/research/hspp
- https://www.chla.org/sites/default/files/2023-09/CHLA-Repository-Future-Use-Guidance-9-18-2023.pdf
- https://www.chla.org/research/hspp-education-and-training-sessions
- https://www.chla.org/sites/default/files/atoms/files/HIM_request_for_data.pdf
- https://www.hhs.gov/ohrp/regulations-and-policy/decision-charts-2018/index.html
- https://www.ecfr.gov/on/2018-07-19/title-45/subtitle-A/subchapter-A/part-46
- https://www.hhs.gov/ohrp/regulations-and-policy/guidance/categories-of-research-expedited-review-procedure-1998/index.html



Thank you!

CHLA HSPP Office

Telephone: 323.361.2265

Email: hspp@chla.usc.edu

Skyler Rothganger

Telephone: 818.925.6922

Email: srothganger@chla.usc.edu

