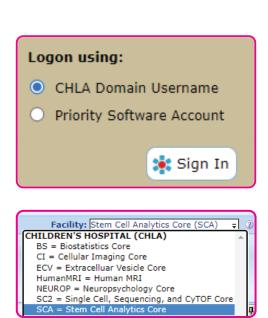


INSTRUCTIONS

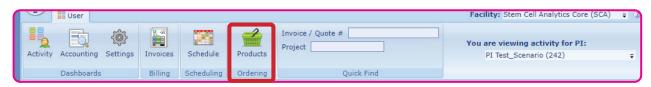
- 1. Log into <u>CoreConnect</u>.
 - FOR INTERNAL USERS: If you have a CHLA email and password, select CHLA Domain Username (Okta single sign on) to sign in.
 - FOR EXTERNAL USERS: If you do <u>not</u> have a CHLA email and password, select Priority Software Account (email address and unique password) to sign in.
- 2. Select the **facility** from the right corner.



3. Confirm that the **correct PI Lab** is selected if you are a member of more than one lab.

	🔡 User					Facility: Stem Cell Analytics Core (SCA) 🗧 🕧
Activi		Invoices	Schedule	Products	Invoice / Quote #	You are viewing activity for PI: PI Test_Scenario (242) PI, TEST (206)
	Dashboards	Billing	Scheduling	Ordering	Quick Find	

4. Click Products.



5. On the far right corner of the screen, Click the **Actions** tab if it is not already open.

	User						Facility: Stem Cell Analytics Core (SCA)	₽ 3
Activity	-	کی Settings	Invoices	Schedule	Products	Invoice / Quote #		
	Dashboards		Billing	Scheduling	Ordering	Quick Find		
	ct Order	Listing						Actions
A listin	g of all your Pi	roduct Ord	ers are liste	d below as filt	ered by the op	otions specified.		

1



6. Select **New Self-Service Order** from the Action drop down on the right of the screen.

		a User						 actiney. Ste	In Cell Analytics Core (SCA)	• •
Act	tivity	Accounting		Invoices Billing	Schedule	Products	Invoice / Quote #			
		Dashboards		Billing	Scheduling	Ordering	Quick Find			
Pr	odu	ct Order	Listing					0	Actions Page New Self-Serve Order	4
	Instr	uctions						¥	New Self-Serve Order	
	listing	of all your P	roduct Ord	ers are liste	d below as filt	ered by the o	ptions specified.		Yew Product Order	

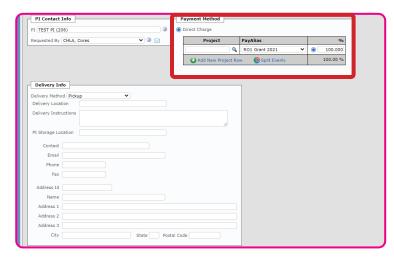
7. On the newly loaded Product Sales Order screen, scroll to the **Payment Method** section and select a valid **Project ID** or **PayAlias** to charge to.

**NOTE: If necessary, you can add comments under the Order Comments field.

A valid Project ID or PayAlias must be entered to complete the product purchase.

For more information, go to the <u>CoreConnect FBS: Set Up</u> <u>PayAliases job aid</u>.

User 🔡					Facility: Stem Cell Analytics Core (SCA)
Activity Accounting Settings	Invoices	Schedule	Products	Invoice / Quote #	
Dashboards	Billing	Scheduling	Ordering	Quick Find	
roduct Sales Order					
roduct Sales Order					
 Instructions 					
You must specify the PI/Reque	stor BEFORE	you can start	adding line i	tems.	
Enter the SKU Code/Barcode to			ent the Fill Q	uantity by 1.	
Optionally, you can manually a					
Click on the Code field below t	o Enable Sca	nning.			
 Options 					
Ordering Mode: Self-Serve Ordering Online Ordering				Drag 'n Drop cXML Purchase Order Here	
Scan or type the SKU Code / B	arcodes to A	dd Products to	o this Order [
		Scanning	is Currently	Disabled	
Order Info					
Order # New	On	der Comments			
Order Date 07-20-2021	Ē				
Status -					
Order Reference		0			





8. Scroll down to the **Order Form** section and click on the **magnifying glass** to select the product.

Product			Quantity	Unit Price [*]	Extended*	Tracking Code	Actions		
Enter the SKU Code or Equivalent		Ordered:	1.000	\$ 7.03	\$ 7.03		🗙 Delete		
		Non-Stock Item							
Comments	ļ,								
Add New Product Row		\$ 7.03							
* All pricing show is <u>estimated</u> and may not include applicable discounts / surcharges calculated on the actual invoice and rounding due to split payments.									
Image: Submit									

After clicking the magnifying glass the following will pop up with items that the Core has available for purchase.

Select the **product** to purchase, and type in the desired quantity. The Unit price will display and the Extended will reflect the total for that product item.

To add additional products for purchase, click **Add New Product Row**. To remove the product, click **Delete**.

	Order Form		
ľ	Product		
	Enter the SKU Code or Equivalent	3	Ordered:
	1000ul_fl_tips - 1000 ul filter tips		Non-Stock Item
	1000ul_tips - 1000 ul non-filter tips	h.	
	10ml_glass_pipet - 10 ml Glass pipets	1	
	10ml_pipets - 10 ml pipets		
	150ml_fl_bottle - 150 ml filter bottle 15ml tubes - 15 ml tubes		
	200 300ul tips - 200/300 ul non-filter tips		
	200ul fl tips - 200 ul filter tips	nts /	surcharges calculated on
Ч	20ul fl tips - 20 ul filter tips		
	250ml_fl_bottle - 250 ml filter bottle		
	25ml_pipets - 25 ml pipets		
-	2ml_pipets - 2 ml pipets	_	
	35mm_dishes - 35 mm dishes		
	500ml_fl_bottle - 500 ml filter bottle		
_	500ml_rcv_bottle - 500 ml Receiver Bottle		
ò	50ml_fl_bottle - 50 ml Filter bottle	D	esigned for Childrer
	More regulte available. Tupe to parrow down list		

		Quantity	Unit Price [*]	Extended*	Code	Actions			
Q 3	Ordered:	5.000	\$ 8.04	\$ 40.22		X Delete			
	Non-Stock Item								
				\$ 40.22					
* All pricing show is <u>estimated</u> and may not include applicable discounts / surcharges calculated on the actual invoice and rounding due to split payments.									
		Non-Stock Item	Non-Stock Item	Non-Stock Item	Non-Stock Item	Non-Stock Item			



9. Once all products and quantities are added, click **Submit** to complete the purchase.

Product	Qua	itity Unit Price	Extended*	Tracking Code	Actions
50ml_fl_bottle - 50 ml Filter bottle 🛛 🔍 🍭	Ordered: 5.	00 \$ 5.49	\$ 27.43		X Delete
	Non-Stock Item				
Comments					
10ml_pipets - 10 ml pipets 🛛 🔍 🎱	Ordered: 5.	00 \$ 8.04	\$ 40.22		X Delete
	Non-Stock Item				
Comments					
Add New Product Row			\$ 67.65		
All pricing show is estimated and may not include applicable discounts /	surcharges calculated on the actua	invoice and rounding due to	split payments.		
I View Receipt			 :	Submit	

- Once Submit is clicked,
 a pop up will confirm your intent
 to purchase. Click Yes to proceed
 with the purchase or No to cancel
 the request. Click on the **desired** option.
- Once Yes is selected, an invoice will display. The invoice may be emailed or printed. Please note that the CoreConnect system will save a copy of the invoice to the Pl Lab's accounting view. Click Close to close out the invoice web view.

After you close the invoice web view, the screen will reflect a new Product Sales Order page. From here, you may sign out of CoreConnect if all product purchases have been completed.



Child Hosp	re	n's		Hospital of L Analytics Cor				Re	eceipt
Line		GELES						Order # 1018	
103 /	PIA	GELES					Or	der Date 07-20-202	1
							Order R	eference -	
Sold To:								PO# -	
TEST PI									
Cores at	CHL	A 🖂 Cores@chia	i.usc.edu						
Quantity		Per	SKU Code	Description				Unit Price*	Extended
5.	000	ea	50ml_fl_bottle	50 ml Filter bottle				\$ 5.49	\$ 27.43
5.	000	bag	10ml_pipets	10 ml pipets				\$ 8.04	\$ 40.22
								Total	\$ 67.65
PayAlias	Proj	ect	Project Description		Amount	Percentage			
RO1 Grant 2021	RDD	010797	Project Name Here		\$ 67.65	100.000 %			
					\$ 67.65	100.000 %			
* All pricing sho	wn is	estimated and mar	y not include applicable	sales tax / discount	s / surcharges to be o	alculated on the	actual invoice	and rounding due to sp	lit payments.
			,		,				
							😭 Email	📇 Print	X Close